

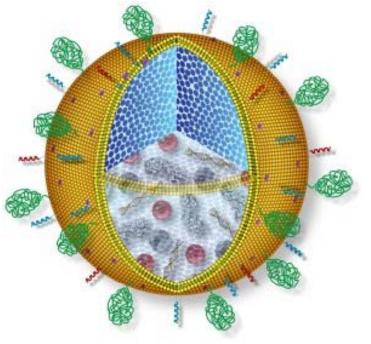
Nanoparticles as Drug-Delivery Systems


Melissa Herman Infectious Minds Jan 19th 2012

Advantages in drug delivery

- Small: allows uptake into cells and areas that are not easily accessible by larger particles
- Can be manufactured to avoid detection by the immune system
 - Prolongs time in the body, allowing a decrease in dosage
- Better precision: can specifically target cell types
 - Improves treatment outcome, decreases toxic side effects
- Encapsulation of drugs provides better protection

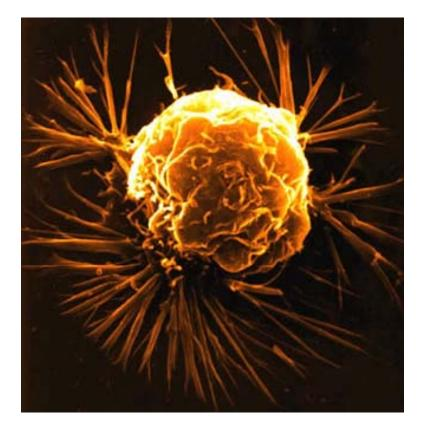
http://www.polymersolutions.com/blog/wp-content/uploads/2011/04/041911_nanoparticle1-300x281.jpg






Cancer

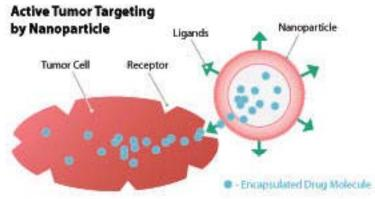
- Many current issues with cancer therapies:
 - Tumors present in vital organs or inaccessible areas
 - Low target specificity, leaving possibility for major side effects and toxicity
- Nanoparticles can target tumor cells specifically
 - Allows access into otherwise difficult to operate areas
 - Lower side effects or toxicity to surrounding tissue






Target Specificity: Cancer

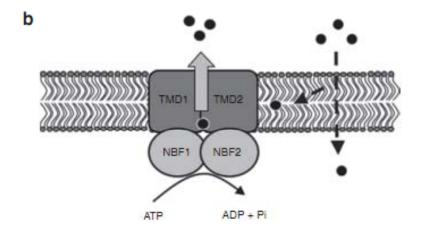
- Nanoparticles are coated with ligands specific to tumor cells
- Contact with tumor cells with proper receptors leads to binding, activation, and release of the drug
- This method much more efficientmore drug reaches the tumor, and less surrounding tissue is negatively affected
- Example: Folate receptors overexpressed on many carcinomas






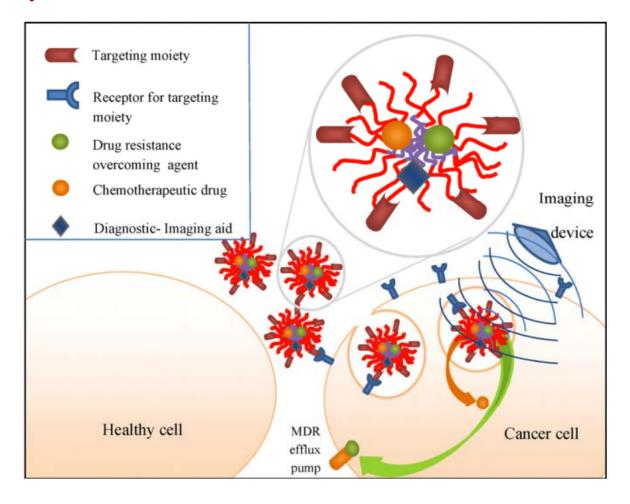
Cancer: Drug resistance

- Enduring several rounds of chemo can result in MDR
 - Many MDR mechanisms; efflux pumps are one
 - Use "ABC" transporters (ATP binding cassette), using ATP as an energy source to transport drugs out of the cancer cells
- Nanoparticles can package chemosensitizers which can block the efflux pumps
- Greatly reduces the chances of MDR





New Theory: Ultimate Nanoparticle




Treating the Brain!

- Treating neurological diseases is often complicated due to difficulties of drugs crossing the BBB
 - BBB: composed of endothelial cells with tight junctions, nearly impermeable when in tact
 - Many drugs and proteins too large to cross it
- Specificity also tricky- lots to damage!



Nanoparticles and drug delivery to the brain

- Nanoparticles can be manufactured to interact well with the BBB endothelial cells
 - Can be made to bind to transporters or receptors at the BBB
 - Allows better transport across the BBB, and better delivery of drugs for neurological issues
- Applications in several CNS related disorders: Alzheimers, Parkinsons, strokes, brain tumors, HIV



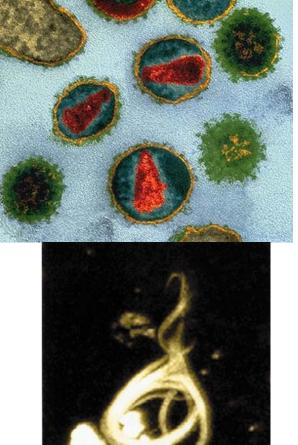



http://www.materialsviews.com/details/news/1442719/Stain_Your_Brain_Nanoparticles_Enable_Brain_Surgery.html

Neurological disorders

- HIV encephalitis: Nanoparticles complexed to ARTs can increase the concentration of drugs in the brain 10 fold +
- Alzheimers: Nanoparticles complexed to copper/zinc chelators used to cross BBB and break down amyloid plaques
- Parkinsons: Nanoparticles containing condensed DNA may help repair damaged neurons and restore production of dopamine
- Ischemic stroke: Nanoparticles can target blood clots and deliver plasminogen to break them down and improve blood flow

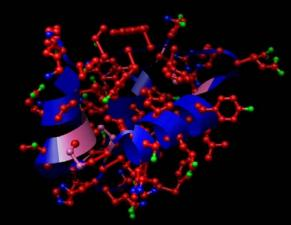






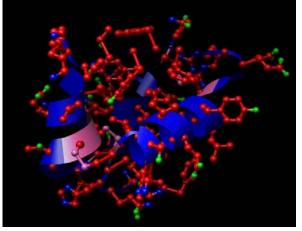
Insulin Delivery in Diabetes


- Diabetes: not enough insulin produced, or it is not properly utilized
- Insulin injection primary treatment
 - Fraught with complications- low compliance, edema, hypoglycemia
- Research into a potential oral insulin delivery system thought to be very useful



Insulin Delivery in Diabetes

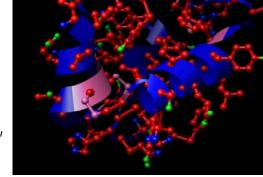
- Oral insulin delivery difficult due to several barriers
 - Physical: mucosal/fluid lining of the intestines
 - Enzymatic: enzymes in the stomach that break down proteins including insulin
 - Instability: insulin generally unstable in the GI tract due to variations in pH and enzymes
- Overall: little absorption, rendering oral insulin mostly useless







Nanoparticles: Oral insulin

- Insulin can be encapsulated in nanoparticles for protection from gastric enzymes
- Use of the natural polymer chitosan very common for delivery of peptides, vaccines, and genes through several routes
- Several benefits: mucoadhesive, low toxicity, and able to time-release contents
- Chitosan and chitosan derivatives thought to have strong potential in delivery of oral insulin

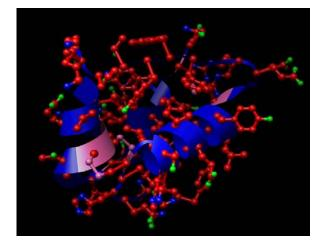







Nanoparticles: Oral insulin

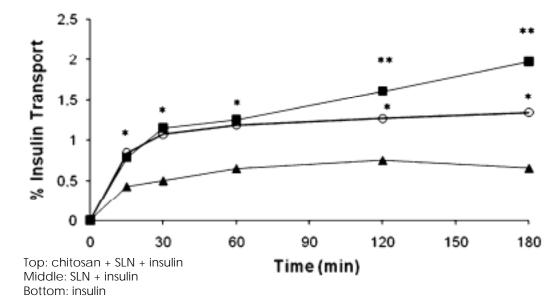
- Insulin packaged with chitosan or its derivatives:
 - Secures the packaged insulin to the intestinal walls, increasing absorption
 - Drug release can be time controlled or pH dependent
 - Bioavailability is good






Nanoparticles: Oral insulin

- Insulin packaged in solid lipid nanoparticles, with chitosan coating
- Better insulin transport in cell model
- In rats, SLN + chitosan + insulin resulted in lower glucose levels
- Without chitosan, the effect was less pronounced; insulin alone had little effect
- SLN thought to help protect insulin, chitosan helps with attachment




http://upload.wikimedia.org/wikipedia/commons/d/d9/Insulin.jpg



Conclusions

- Nanoparticles have several applications for drug delivery
- Greatly increases specific targeting of cells
- Major advances in cancer therapy
- Good potential in neurological disorders and diabetes



References

H.L. Wong, et al., Adv. Drug Deliv. Rev. (2011)

J. Card et al. Am J Physiol Gastrointest Liver Physiol 301: G956 - G967, 2011.

A. Shapira et al. / Drug Resistance Updates 14 (2011) 150-163

Methods Mol Biol. 2010 ; 596: 467-488. doi:10.1007/978-1-60761-416-

Shapira et al, Drug Resistance Updates 14 (2011) 150-163

Kahlil N et al, Expert opin drug deliv. (2011) 8(1): 95-112

Mallipeddi et al 2010, Int. J. Nanomed. 5 553-557

Moitra et al, Clin. Pharm. Ther. 2011. 89(4) 491-502

P Fonte, Drug Deliv. and Transl. Res. (2011) 1:299-308